UNITED STATES SECURITIES AND EXCHANGE COMMISSION

WASHINGTON, D.C. 20549

FORM 8-K/A

Amendment No. 1

CURRENT REPORT Pursuant to Section 13 or 15(d) of the Securities Exchange Act of 1934

Date of Report (Date of earliest event reported): May 28, 2015

Casella Waste Systems, Inc. (Exact Name of Registrant as Specified in Charter)

Delaware (State or Other Jurisdiction of Incorporation)

000-23211 (Commission File Number)

03-0338873 (IRS Employer Identification No.)

25 Greens Hill Lane Rutland, Vermont (Address of Principal Executive Offices)

05701 (Zip Code)

Registrant's telephone number, including area code: (802) 775-0325

Not applicable (Former Name or Former Address, if Changed Since Last Report)

follo	Check the appropriate box below if the Form 8-K filing is intended to simultaneously satisfy the filing obligation of the registrant under any of the wing provisions (see General Instruction A.2. below):
	Written communications pursuant to Rule 425 under the Securities Act (17 CFR 230.425)
	Soliciting material pursuant to Rule 14a-12 under the Exchange Act (17 CFR 240.14a-12)
	Pre-commencement communications pursuant to Rule 14d-2(b) under the Exchange Act (17 CFR 240.14d-2(b))
	Pre-commencement communications pursuant to Rule 13e-4(c) under the Exchange Act (17 CFR 240.13e-4(c))

Explanatory Note

This Amendment No. 1 to Form 8-K (this "Amendment") of Casella Waste Systems, Inc. (the "Company") amends the Company's Form 8-K dated May 28, 2015, originally filed with the Securities and Exchange Commission earlier today, May 28, 2015 (the "Original 8-K"). The Company is filing this Amendment solely for the purpose of correcting financial information that was included in Slide 15 of the presentation that was attached as Exhibit 99.1 to the Original 8-K. A copy of the complete, corrected presentation is filed herewith as Exhibit 99.1. Accordingly, this Amendment restates the Original 8-K in its entirety.

Item 7.01. Regulation FD Disclosure.

On May 28, 2015, Casella Waste Systems, Inc. (the "Company") plans to participate in investor meetings and present and distribute materials at the KeyBanc Capital Markets' Industrial, Automotive & Transportation Conference. A copy of the materials to be presented and distributed by the Company in connection with such meetings and presentations are attached to this current report as Exhibit 99.1.

The information in this Item 7.01 of this Form 8-K (including Exhibit 99.1) shall not be deemed "filed" for purposes of Section 18 of the Securities Exchange Act of 1934, as amended (the "Exchange Act"), or otherwise subject to the liabilities of that section, nor shall it be deemed incorporated by reference in any filing under the Securities Act of 1933, as amended, or the Exchange Act, except as expressly set forth by specific reference in such a filing.

Item 9.01. Financial Statements and Exhibits.

(d) Exhibits.

The following exhibit relating to Item 7.01 shall be deemed to be furnished, and not filed:

99.1 Slide Presentation, dated May 28, 2015

SIGNATURE

Pursuant to the requirements of the Securities Exchange Act of 1934, the Registrant has duly caused this report to be signed on its behalf by the undersigned hereunto duly authorized.

CASELLA WASTE SYSTEMS, INC.

Date: May 28, 2015 By: /s/ Edmond R. Coletta

Edmond R. Coletta Senior Vice President and Chief Financial Officer

Exhibit Index

99.1 Slide Presentation, dated May 28, 2015



Safe harbor statement

Certain matters discussed in this presentation are "forward-looking statements" intended to qualify for the safe harbors from liability established by the Private Securities Litigation Reform Act of 1995. These forward-looking statements can generally be identified as such by the context of the statements, including words such as "believe," "expect," "anticipate," "plan," "may," "would," "intend," "estimate," "guidance" and other similar expressions, whether in the negative or affirmative. These forward-looking statements are based on current expectations, estimates, forecasts and projections about the industry and markets in which we operate and management's beliefs and assumptions. We cannot guarantee that we actually will achieve the plans, intentions, expectations or guidance disclosed in the forwardlooking statements made. Such forward-looking statements, and all phases of our operations, involve a number of risks and uncertainties, any one or more of which could cause actual results to differ materially from those described in our forward-looking statements. Such risks and uncertainties include or relate to, among other things: adverse weather conditions that have negatively impacted and may continue to negatively impact our revenues and our operating margin; current economic conditions that have adversely affected and may continue to adversely affect our revenues and our operating margin; we may be unable to increase volumes at our landfills or improve our route profitability; our need to service our indebtedness may limit our ability to invest in our business; we may be unable to reduce costs or increase pricing or volumes sufficiently to achieve estimated Adjusted EBITDA

and other targets; landfill operations and permit status may be affected by factors outside our control; we may be required to incur capital expenditures in excess of our estimates; fluctuations in energy pricing or the commodity pricing of our recyclables may make it more difficult for us to predict our results of operations or meet our estimates; actions of activist investors and the cost and disruption of responding to those actions; and we may incur environmental charges or asset impairments in the future. There are a number of other important risks and uncertainties that could cause our actual results to differ materially from those indicated by such forward-looking statements. These additional risks and uncertainties include, without limitation, those detailed in Item 1A, "Risk Factors" in our Form 10-KT for the transition period ended December 31, 2014 and in our Form 10-Q for the quarterly period ended March 31, 2015.

We undertake no obligation to update publicly any forward-looking statements whether as a result of new information, future events or otherwise, except as required by the federal securities laws.



Casella Waste Systems - Overview

Casella provides integrated solid waste, recycling and resource services.

- \$529.3 mm of revenues for LTM ended 3/31/15.
- Integrated solid waste and recycling services in six northeast states.

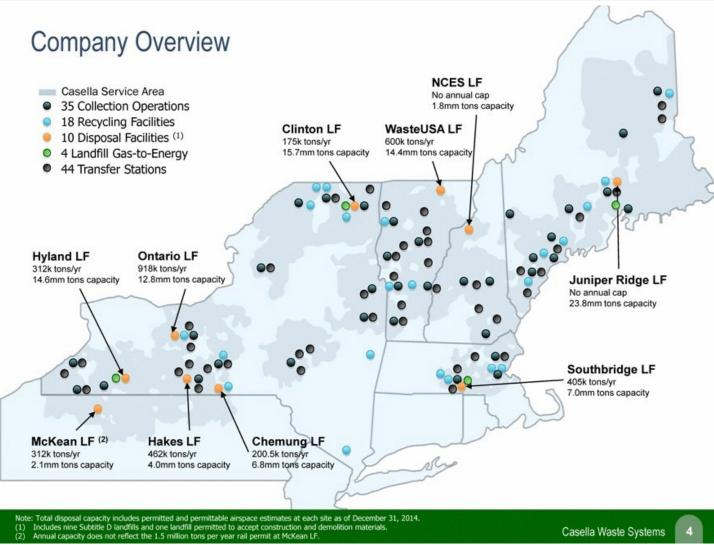
Strategy focused on delivering customers resource and waste solutions.

 Tying economic and environmental models together to create incremental value from traditional waste streams.

 Provide customers unique resource solutions through Zero-Sort[®] recycling, organics, and clean energy programs.



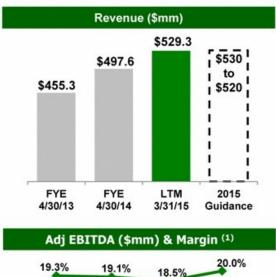
Casella Waste Systems

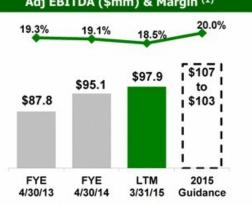


Strong execution of key strategies since FY2013

Strategic Focus since early 2013	Results New President and CFO in Dec 2012							
#1 - Executing leadership changes								
#2 - Sourcing incremental landfill volumes	Annual Landfill volumes up +670k tons since FY 2013 ⁽¹⁾ Annual Disposal AEBITDA up +\$14.4mm since FY 2013 ⁽¹⁾							
#3 - Driving additional profitability of collection operations	Pricing programs continue to drive value; with Residential & Commercial pricing up +2.8% in Q1 2015 Focused on operational efficiency programs							
#4 - Executing Eastern Region strategy	AEBITDA margins up from 15.0% LTM 10/31/12 to over 21% LTM 3/31/15							
	Repositioned assets and improved operations New municipal contracts; MSW permit at Juniper Ridge LF; expanded Southbridge LF; sold BioFuels; acquired BBI; sold Maine Energy)							
#5 - Reducing business risk	Sold non-core, non-performing operations (Maine Energy, BioFuels, GreenFiber, CARES)							
	 Changed fiscal year end to better match business cycle Refinanced Revolver in Feb 2015 (new maturity 2020) 							

Results up significantly on strategic execution





Results since FY 2013:

- Revenue growth +\$74.0mm (or +16.3%) mainly driven by Disposal (+\$26.6mm)(2), Collection (+\$21.4mm), and Customer Solutions (+\$17.9mm).
- Adj. EBITDA up +\$10.1mm (or +11.5%) mainly driven by higher landfill volumes and strategic execution.
- Landfill tons up +670k annually (or +18.8%).⁽³⁾
- Residential and Commercial collection price increases accelerating (up +2.8% in Q1 2015).

Disposal Revenue includes Worcester landfill.
Excludes low-priced soils at the Worcester landfill closure project.

Please refer to the appendix for a reconciliation of Adjusted EBITDA to the comparable GAAP numbers. Disposal Revenue includes Worcester landfill.

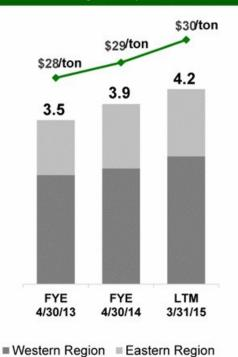
Strategic Focus in 2015 and beyond

Management focused in key areas to increase free cash flow and to reduce debt leverage:

- 1 Increasing landfill returns
- 2 Driving additional profitability in collection operations
- 3 Creating incremental value through Resource Solutions
- 4 Improving balance sheet and reducing risk

Driving higher landfill volumes while improving price

Annual Landfill Volumes (mm Tons) and Average Price per Ton (1)



Landfill Highlights:

- Casella controls 10 landfills in strategic locations across the Northeast.
- Total disposal capacity ~103 mm tons.(2)
- Total annual landfill volumes up +670k tons (or +18.8%) since FY 2013.
- · Roughly 0.5mm tons of excess annual permitted capacity at 3/31/15 (representing roughly \$8.0mm of Adj EBITDA potential).
- Average price per ton up +4.4% in Q1 2015, with strong pricing in Eastern Region (+6.3%).



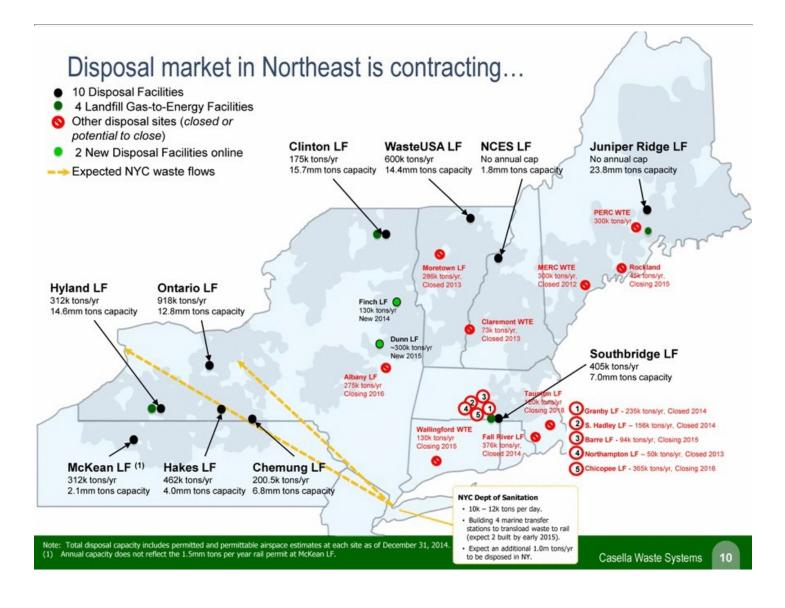
Increasing landfill returns

Market dynamics are improving across our footprint area.

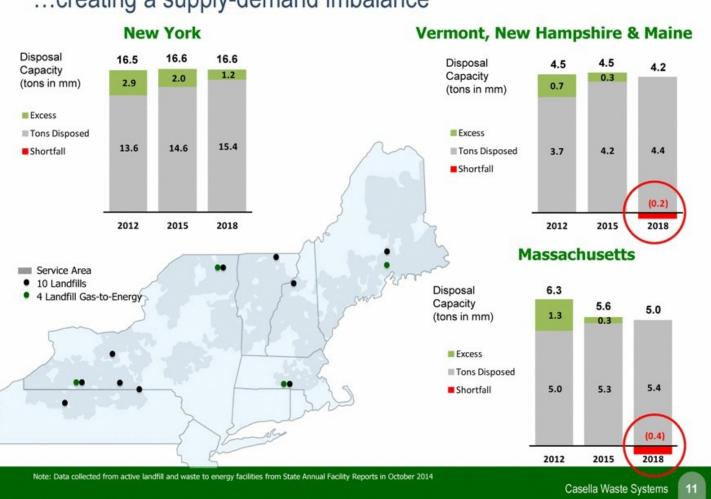
- Disposal site closures (and expected closures) are creating a supply-demand imbalance.
- Roughly 1.5mm tons/yr of disposal capacity has closed in last three years and an additional 1.3mm tons/yr is expected to permanently close in next couple years, offset by 0.4mm tons/yr of new disposal capacity (= net closure of 2.4mm tons/yr)
- NYC Dept of Sanitation contracts expected to shift roughly +1.0mm tons/yr to NY landfills.

Shifted strategic focus in 2015 to further enhance landfill returns.

- Eastern Region focus on pricing, capacity constraints provide tailwind.
- Western Region focus on maximizing capacity utilization, high margin incremental tons.



...creating a supply-demand imbalance



Driving additional profitability in collection operations

Team working to further improve collection profitability.

- Pricing continued focus on pricing discipline.
- Route profitability eliminating route days to reduce cost and improve asset utilization.
- Fleet optimization upgrading fleet for route applications and solving lingering fleet issues.

Collection pricing programs continue to drive value.

- Residential and commercial pricing <u>up +2.8% YOY in Q1 2015</u>.
- Launched an SRA fee in Q2 2015 to offset lower recycling commodity values.
- The roll-off market has shown early signs of rebounding, with growth in select markets.

Reducing cost of operations is key to improving profitability.

- · Working to improve routing efficiency through customer selection, new routing tools, and onroute marketing to improve density.
- Implementing fleet plan to standardize fleet selection, optimize truck selection, reduce maintenance costs, and reduce spare ratios.
- Reducing volatility by locking in roughly 45% of fuel at fixed prices for 12 months.

Creating incremental value through Resource Solutions

Customer Solutions

- Focus on creating resource solutions for Industrial, Municipal, Institutional, and multi-location Retail customers.
- Experiencing strong growth in the Industrial segment (lower margins with high FCF).
- CS revenues up +28% YOY for LTM ended 3/31/15.

Zero-Sort® Recycling

- Casella operates 6 Zero-Sort MRFs in our integrated footprint.
- Mature facilities operating at ~95% of capacity; new Lewiston, ME MRF online in Q2 2015.
- Recycling volumes up +10% YOY for LTM ended 3/31/15.⁽¹⁾
- Reshaping business model to reduce commodity risk and improve returns (e.g., SRA fee).

Casella Organics

- Business model is primarily focused on transforming Biosolids into renewable products for fertilization and landscaping.
- · Working with partners to transform Source Separated Organics into energy or compost.



Improving balance sheet and reducing risk

Focused over last 2 $\frac{1}{2}$ years on reducing risk, improving the balance sheet, and increasing cash flows:

- Dec 2012 sold Maine Energy for \$6.7mm; eliminated negative cash flow operation.
- July 2013 sold BioFuels for \$2.0mm; eliminated negative cash flow operation.
- Dec 2013 sold 50% stake in US GreenFiber resulting in \$3.4mm net cash proceeds; eliminated non-integrated, negative cash flow operation.⁽¹⁾
- Dec 2014 completed environmental remediation and closure at three sites.
- Feb 2015 refinanced Senior Secured Revolver with new ABL Revolver; moved out maturities 5-yrs, minimized cash interest costs, and increased financial flexibility.
- Mar 2015 sold CARES assets and wholly-owned assets/real estate for \$3.1mm net cash proceeds; eliminated non-integrated, negative cash flow operation.

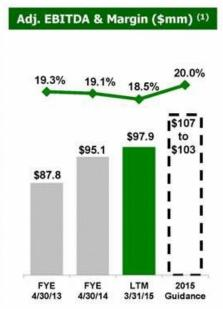
Focused on improving Free Cash Flow, with excess cash primarily used to repay indebtedness and for tuck-in acquisitions.

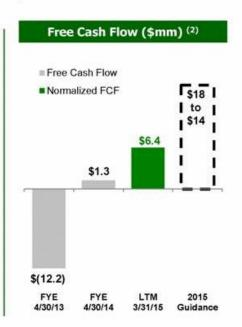
 Focus on improving operating cash flows, maintaining strict capital discipline, and selectively improving asset mix.

Strategy focused on driving improved Free Cash Flow

Balance sheet clean-up and asset repositioning largely completed during the 8-month transition period ended December 31, 2014.







⁽¹⁾ Please refer to the appendix for a reconciliation of Adjusted EBITDA to the comparable GAAP numbers.

⁽²⁾ Please refer to the appendix for a reconciliation of Free Cash Flow and Normalized Free Cash Flow to the comparable GAAP numbers.

Casella's value drivers...

Valuable integrated solid waste assets in disposal limited Northeast markets.

Management focused on increasing Free Cash Flow and reducing debt.

Results demonstrate strong execution of plan.

Near term focus of team:

- Improving landfill returns;
- Driving profitability of collection operations;
- Creating value through Resource Solutions;
- Improving balance sheet & reducing risk.



Additional Information

This presentation may be deemed to be soliciting material in respect of the solicitation of proxies from stockholders in connection with Casella Waste Systems, Inc.'s 2015 Annual Meeting of Stockholders. Casella, its directors and certain of its executive officers are deemed to be participants in the solicitation of proxies from the Company's stockholders in connection with the matters to be considered at the Company's 2015 Annual Meeting of Stockholders. Information regarding the names of the Company's directors and executive officers and their respective interests in the Company by security holdings or otherwise can be found in the Company's proxy statement for its 2014 Annual Meeting of Stockholders, filed with the SEC on August 19, 2014. To the extent holdings of the Company's securities have changed since the amounts set forth in the Company's proxy statement for the 2014 Annual Meeting of Stockholders, such changes have been reflected on Initial Statements of Beneficial Ownership on Form 3 or Statements of Change in Ownership on Form 4 filed with the SEC. These documents are available free of charge at the SEC's website at www.sec.gov. Casella intends to file a proxy statement and accompanying **WHITE** proxy card with the SEC in connection with the solicitation of proxies from Casella stockholders in connection with the matters to be considered at the Company's 2015 Annual Meeting. Additional information regarding the identity of participants, and their direct or indirect interests, by security holdings or otherwise, will be set forth in the Company's proxy statement for its 2015 Annual Meeting, including the schedules and appendices thereto. INVESTORS AND STOCKHOLDERS ARE STRONGLY ENCOURAGED TO READ ANY SUCH PROXY STATEMENT AND THE ACCOMPANYING PROXY CARD AND OTHER DOCUMENTS FILED BY CASELLA WITH THE SEC CAREFULLY AND IN THEIR ENTIRETY WHEN THEY BECOME AVAILABLE AS THEY WILL CONTAIN IMPORTANT INFORMATION. Stockholders will be able to obtain the Proxy Statement, any amendments or supplements to the Proxy Statement, the accompanying WHITE proxy card, and other documents filed by Casella with the SEC for no charge at the SEC's website at www.sec.gov. Copies will also be available at no charge at the Investor Relations section of the Company's corporate website at www.casella.com, by writing to the Company's Corporate Secretary at Casella Waste Systems, Inc., 25 Greens Hill Lane, Rutland, VT 05701, or by calling the Company's Corporate Secretary at (802) 772-2257.



Reconciliation of Adjusted EBITDA

in thousands)		Fiscal Year Ended April 30,				12 months ended March 31, 2015		
		2013		2014	mar	CH 31, 2015		
Revenue	\$	455,335	\$	497,633	\$	529,319		
Net loss	\$	(54,463)	\$	(27,404)	\$	(23,490)		
Loss on disposal of discontinued operations, net		-		378		-		
Loss (income) from discontinued operations, net		4,480		(284)		-		
(Benefit) provision for income taxes		(2,526)		1,799		1,634		
Interest expense, net		41,429		37,863		38,572		
Depreciation and amortization		56,576		60,339		61,346		
Other expense (income), net		23,501		(436)		2,221		
Severance and reorganization charges		3,709		586		346		
Expense from divestiture, acquisition and financing costs		1,410		144		(540		
Gain on settlement of acquisition related contingent consideration		-		(1,058)		-		
Fiscal year-end transition costs		-		-		538		
Environmental remediation charge		12		400		950		
Asset impairment charge		-		7,455		2,520		
Development project charge		-		1,394		(46		
Tax settlement costs		679		0		-		
Depletion of landfill operating lease obligations		9,372		9,948		10,423		
Interest accretion on landfill and environmental remediation liabilities		3,675		3,985		3,437		
Adjusted EBITDA		87,842	\$	95,109	\$	97,911		
Adjusted EBITDA Margin (%)		19.3%		19.1%		18.5%		

Reconciliation of Free Cash Flow and Normalized Free Cash Flow

(\$ in thousands)		Fiscal Year Ended April 30,				12 months ended March 31, 2015	
		2013		2014	Mar	cn 31, 2013	
Net Cash (Used In) Provided By Operating Activities	\$	43,906	\$	49,642	\$	55,102	
Capital expenditures Payments on landfill operating lease contracts Proceeds from sale of property and equipment Proceeds from divestiture transactions Contributions from (distribution to) noncontrolling interest holders		(53,281) (6,261) 883 - 2,531		(43,326) (6,505) 1,524 -		(64,219) (5,355) 688 4,550 (1,495)	
Free Cash Flow	\$	(12,222)	\$	1,335	\$	(10,729)	
Landfill closure, site improvement and remediation expenditures (i) New contract and project capital expenditures (ii)						7,381 11,215	
Normalized Free Cash Flow					\$	6,372	

⁽i) Includes cash outlays associated with the following identified items: Worcester landfill capping, BioFuels site improvement, and Maine Energy decommissioning, demolition and site remediation.

⁽ii) Includes cash outlays related to capital investments associated with certain new contracts and projects, including: the Thiopaq gas treatment system, the Lewiston, ME Zero-Sort material recovery facility, the Rockland, NY material recovery facility, the Concord, NH waste services contract, the City of Boston, MA recycling contract, and the Brookline, MA, Otsego, NY, Tompkins, NY and Schoharie, NY transfer stations.